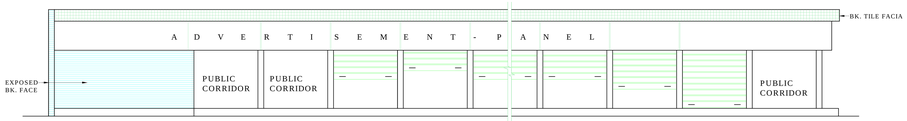


ELEVATION

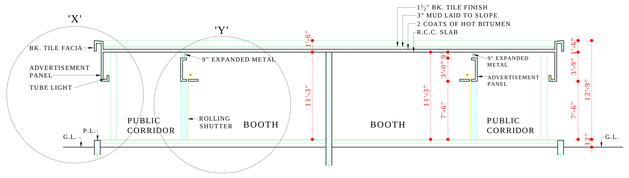


SECTION AT 'B-B'

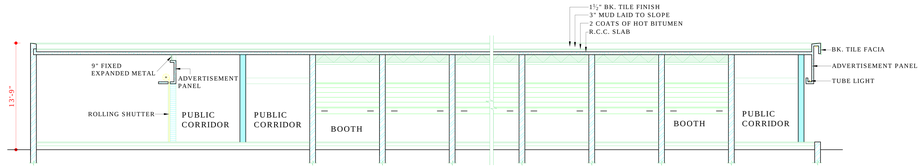


SECTION AT 'A-A'

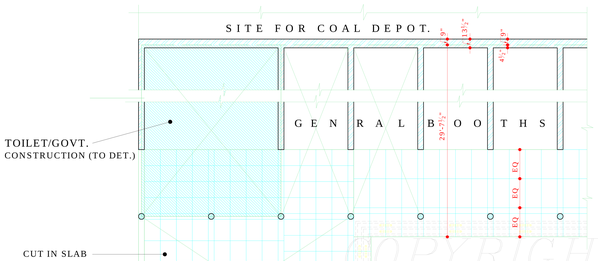


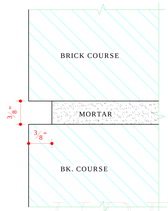


DETAIL OF GROOVE 'A'

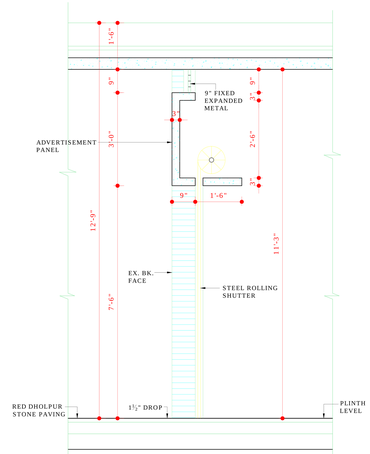


DETAIL AT 'Y'

SCALE - ½" TO A FOOT

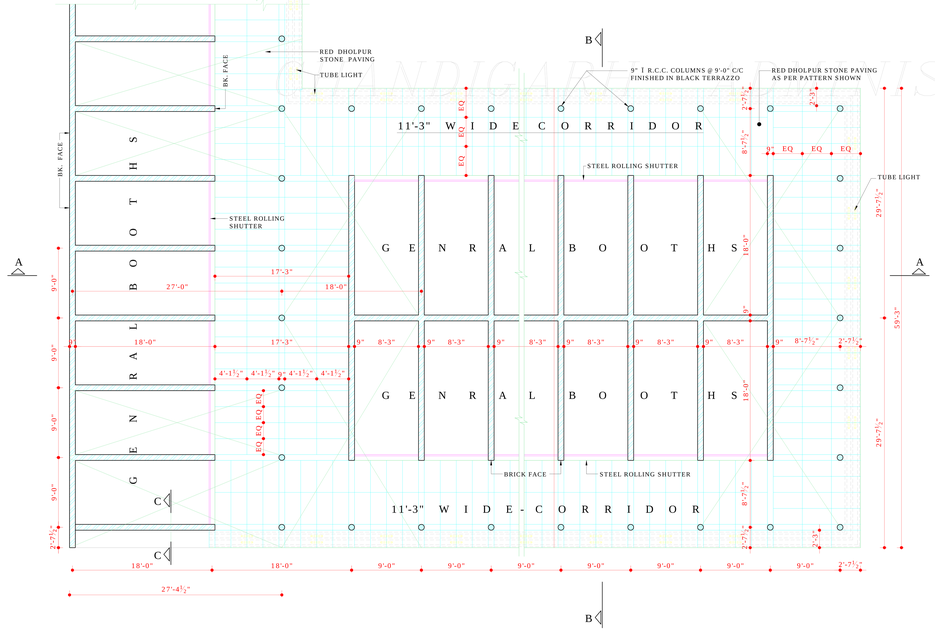


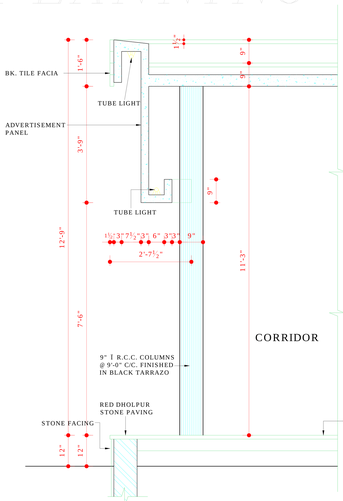


DETAIL AT 'X'

SCALE - ½" TO A FOOT

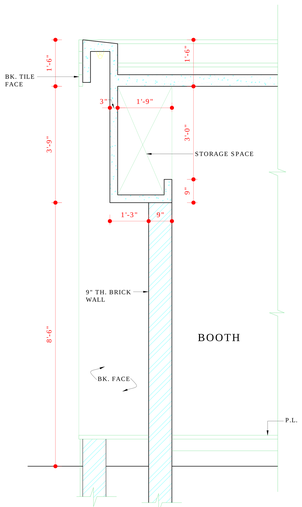


SECTION AT 'C-C'

SCALE - ½" TO A FOOT

COPYRIGHT:
DEPARTMENT OF URBAN PLANNING
CHANDIGARH ADMINISTRATION

DISCLAIMER

THOUGH EVERY CARE HAS BEEN TAKEN TO PROVIDE THE CORRECT VERSION OF THE ARCHITECTURAL CONTROL ON THIS DIGITIZED (PDF) FORMAT, YET IN CASE OF ANY DISCREPANCY, THE MASTER COPY OF THE ARCHITECTURAL CONTROL APPLICABLE ON EACH SUCH SITE, AS AVAILABLE IN THE COMMERCIAL RECORD OF THE OFFICE OF CHIEF ARCHITECT OR HER/HIS INTERPRETATION WILL OVERRULE THE DIGITIZED FORMAT.

Sd/-
CHIEF ADMINISTRATOR
CHANDIGARH ADMINISTRATION
CHANDIGARH, (U.T.)

X NOTE-
THIS ARCHITECTURAL CONTROL SHEET HAS BEEN APPROVED BY THE CHIEF ADMINISTRATOR VIDE HIS OFFICE MEMO. No. 4040-U.T.F.I(2)-78/10787 DATED THE 30.6.1978.
1.7

Sd/-

# DEPARTMENT OF ARCHITECTURE

| S.NO. | NOTES |
|---|---|
| 1. | THIS DRG. IS THE PROPERTY OF THE DEPARTMENT OF ARCHITECTURE, CHANDIGARH, U.T. FORMERLY OF THE Pb. GOVT AND MUST NOT BE ALTERED, COPIED OR USED IN WHOLE OR IN PART WITHOUT THE PERMISSON OF THIS DEPTT. IN WRITING. |
| 2. | ONLY QUALIFIED ARCHITECTS ARE ALLOWED TO SUBMIT PLANS SUPERVISE CONSTRUCTION AND ISSUE COMPLETION CERTIFICATES FOR THESE BUILDINGS. |
| 3. | THIS DRG. IS TO BE READ TOGETHER WITH THE SITE PLAN (DRG. No. 28, JOB No. 60) APPLICABLE TO PLOT Nos. AS GIVEN IN IT. |
| 4. | PLINTH LEVEL SHALL BE OBTAINED BEFORE COMMENCEMENT OF CONSTRUCTION FROM THE OFFICE OF THE CHIEF ARCHITECT & SECY., DEPARTMENT OF ARCHITECTURE CHANDIGARH. |
| 5. | NO ADVERTISEMENT SHALL BE ALLOWED IN SPACES OTHER THAN THE ONES STIPULATED ON THE DRG. |
| 6. | NO RAIN WATER, SOIL VENTILATING OR ANY OTHER PIPE SHALL BE SEEN ON THE EXTERNAL FACE OF THE BUILDING. |
| 7. | NO WATER STORAGE TANK OR CHIMNEY ETC. OR ANY MATERIAL STACKED ON THE ROOF SHALL PROJECT BEYOND THE HEIGHT OF THE PARAPET OR PARTY WALL SO AS TO BE VISIBLE TO VIEW FROM STREET. |
| 8. | NO DEVIATION IN THE EXTERNAL FACADE OR FACADE THROUGH VERANDAH SHALL BE ALLOWED. |
| 9. | INTERNAL CHAGES MAY BE ALLOWED SUBJECT TO THE PRIOR APPROVAL OF THE CHIEF ADMINSTRATOR. |
| 10. | THE MEANS OF TAKING ELECTRICAL, TELEPHONE OR ANY OTHER CONNECTION FROM THE PUBLIC SUPPLY LINES SHALL BE SHOWN ON THE BUILDING PLANS AND SHALL BE SUBJECT TO THE APPROVAL OF THE CHIEF ADMINISTRATOR. |
| 11. | EXPOSED BRICK WORK SHALL MEANS FAIR FACES BK. WORK WITH OUT PAINT, COLOUR WASH OR POINTING AS SHOWN AT "A". PLASTERED FACE SHALL BE WHITE WASHED UNLESS OR OTHER- WISE SPECIFIED ON THE DRAWING. |
| 12. | THE PUBLIC VERANDAH SHALL BE KEPT FREE OF ANY OBSTRUCTION. |
| 13. | EXTERNAL DOORS, WINDOWS, SHUTTER AND JOINERY WORK IN STEEL OR IN WOOD AS SPECIFIED IN THE DRG. SHALL BE PAINTED IN GREY COLOUR OF I.S.I SHADE No. 693 ONLY. |
| 14. | TYPICAL E.I. SCHEME IN THE FEW BOOTHS SHOWN. |
| 15. | NO BASEMENT IS ALLOWED BELOW THE BOOTHS. |
| 16. | THE FLOORING PATTERN SHOULD BE FOLLOWED AS PER SHOWN IN THIS DRAWING. |

NOTE:-
THIS DRAWING IS THE COMPUTERISED REPRODUCTION OF ORIGINAL DRG. No.1
JOB No. 1052 DATED-21-01-09

| S.NO. | DESCRIPTION | DATE | SIGN |
|---|---|---|---|

REVISIONS

| | |
|---|---|
| Sd/- ADITYA PARKASH 21.6.78 CHIEF ARCHITECT | Sd/- SURJIT SINGH 21.6.78 SENIOR ARCHITECT |
| Sd/- S.C. THUKRAL 20.6.78 ARCHITECT | Sd/- M.U. KUREKAR 19.6.78 ASSTT. ARCHITECT |

OFFICE OF
THE CHIEF ARCHITECT & SECY.
CHANDIGARH. (U.T.)

| | | |
|---|---|---|
| SCALE = ⅛" TO A FOOT | | DATE- 19-6-78 |
| DRAWN CHANDER PRABHA | JOB No. 1052 | DRG No. 1 |
| CHECKED | | |

ARCH. CONTROL SHEET FOR BOOTHS IN SECTOR- 36/C/D.

PLAN, ELEVATION, SECTIONS & DETAILS.