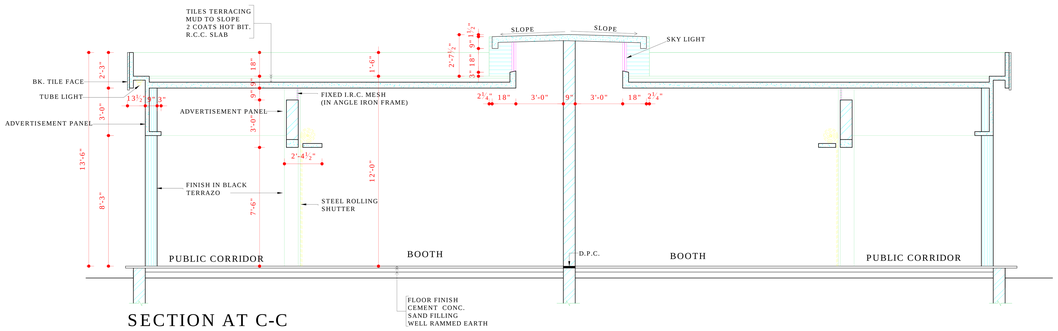

SECTION AT C-C

SCALE:- $\frac{1}{4}$" = 1'-0"

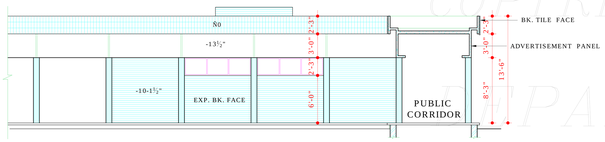

SECTIONAL ELEVATION AT B-B

SCALE:- $\frac{1}{8}$" = 1'-0"

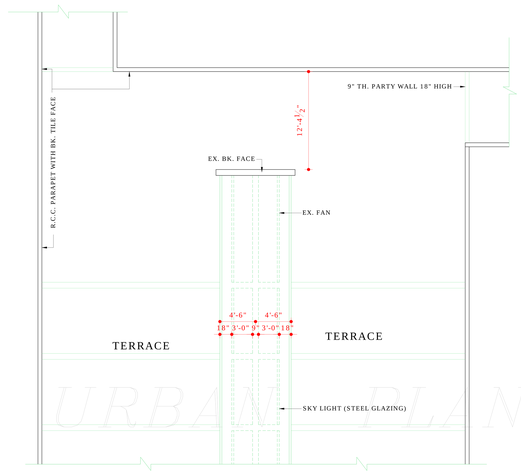

TERRACE PLAN

SHOWING SKY FOR DHABAS & BOOTHS

COPYRIGHT:
DEPARTMENT OF URBAN PLANNING
CHANDIGARH ADMINISTRATION

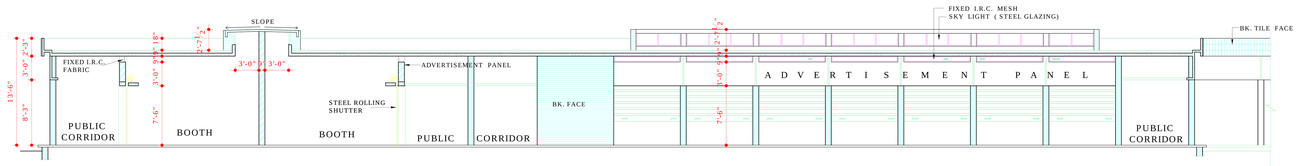

SECTIONAL ELEVATION AT A-A



SIDE ELEVATION AT D-D

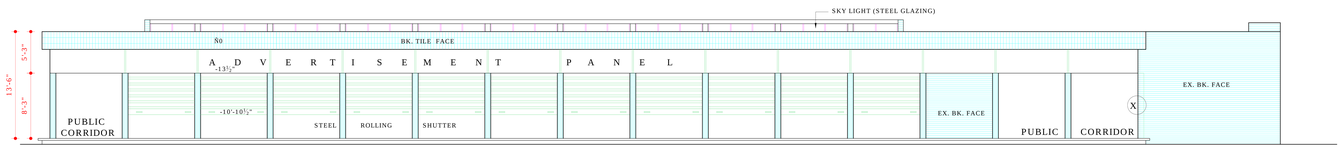

FRONT ELEVATION

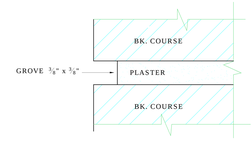

RAKED JOINT DETAIL AT 'X'

SCALE:- FULL SIZE

DISCLAIMER

THOUGH EVERY CARE HAS BEEN TAKEN TO PROVIDE THE CORRECT VERSION OF THE ARCHITECTURAL CONTROL ON THIS DIGITIZED (PDF) FORMAT, YET IN CASE OF ANY DISCREPANCY, THE MASTER COPY OF THE ARCHITECTURAL CONTROL APPLICABLE ON EACH SUCH SITE, AS AVAILABLE IN THE COMMERCIAL RECORD OF THE OFFICE OF CHIEF ARCHITECT OR HER/HIS INTERPRETATION WILL OVERRULE THE DIGITIZED FORMAT.

Sd/-
CHIEF ADMINISTRATOR
CHANDIGARH ADMINISTRATION
APPROVAL OF THE CHIEF ADMINISTRATOR RECEIVED VIDE MEMO No. 1110 - UTFI (4) - 95 / - 5127, DATED, CHANDIGARH 22.5.95

Sd/-
CHIEF ADMINISTRATOR
CHANDIGARH ADMINISTRATION
APPROVAL OF THE CHIEF ADMINISTRATOR RECEIVED VIDE MEMO No. 50 / 54 - UTFI (4) - 93/-8102 DATED 27-8-93.

DEPARTMENT OF ARCHITECTURE U.T.

S.NO.	NOTES.
1.	THIS DRAWING IS THE PROPERTY OF THE DEPTT. OF ARCHITECTURE U.T. CHANDIGARH AND MUST NOT BE ALTERED, COPIED OR USED IN WHOLE OR IN PART WITHOUT THE PERMISSION OF THIS DEPTT. IN WRITING.
2.	IN CASE OF ANY DISCREPANCY THE CONCERNED ARCHITECT MUST BE CONSULATED.
	CONTINUED FROM DRG. No.1
10.	THE PARTY WALL SHALL BE PROPERLY CONSTRUCTED WITH 1ST CLASS BRICK IN 1:4 CEMENT SAND MORTAR IN RICH MIX & SHALL HAVE ADEQUATE FOUNDATION TO THE SATISFACTION OF THE CHIEF ADMINISTRATOR.
11.	EXTERNAL DOOR, VENTS & STEEL ROLLING SHUTTER SHALL BE PAINTED IN GREY COLOUR OF I.S.I SHADE No. 693 ONLY.
12.	NO SUB-DIVISION OF BOOTH IS ALLOWED.
13.	NO BASEMENT IS ALLOWED.
14.	ONLY DULY QUALIFIED ARCHITECTS ARE ALLOWED TO SUBMIT THE PLANS AND SUPERVISED CONST. & ISSUE THE COMPLETION CERTIFICATE.
15.	NO ADVERTISEMENT SHALL BE ALLOWED IN SPACE OTHER THAN THE ONE SHOWN IN THE DRG.
16.	STRUCTURAL SIZES ARE INDICATIVE BUT FINAL RESPONSIBILITY FOR STABILITY OF THE STRUCTURE IS THAT OF THE OWNER.
17.	THIS ARCHITECTURAL CONTROL OF BOOTHS IS ALSO APPLICABLE TO BOOTHS Nos. 97 TO 152 & 203 TO 230.
	THIS DRG. IS TO BE READ ALONG WITH DRG. No. 1, OF JOB No. 2432.

NOTE:-
THIS DRAWING IS THE COMPUTERISED REPRODUCTION OF ORIGINAL DRG. No. 2/1 JOB No.2432 DATED-21-01-09

S.NO.	DESCRIPTION	SIGN	DATE
1.	LEVEL OF SECTIONAL ELEVATION AT B-B CORRECTED FROM 10'-10½" TO 10'-11½"	Sd/-	29-5-95

REVISIONS

Sd/- V.P. ANIL 26.6.92 CHIEF ARCHITECT	Sd/- P.C. KANSAL 18.6.92 SENIOR ARCHITECT
Sd/- ASHWANI SABHARWAL 18.6.92 ARCHITECT	Sd/- S.P. KHURANA ASSTT.ARCHITECT

OFFICE OF THE
CHIEF ARCHITECT & SECY.
CHANDIGARH.

SCALE:- $\frac{1}{8}$" = 1'-0" & $\frac{1}{4}$" = 1'-0"		DATE: 17.3.92
RAJINDER KUMAR DRAWN BY.	JOB NO. 2432	DRG NO. 2/1
Sd/- M.K. MALHOTRA CHECKED		

ARCHITECTURAL CONTROL SHEET FOR BOOTHS & DHABAS IN SECTOR 39 C& D CHANDIGARH

ELEVATIONS & SECTIONS