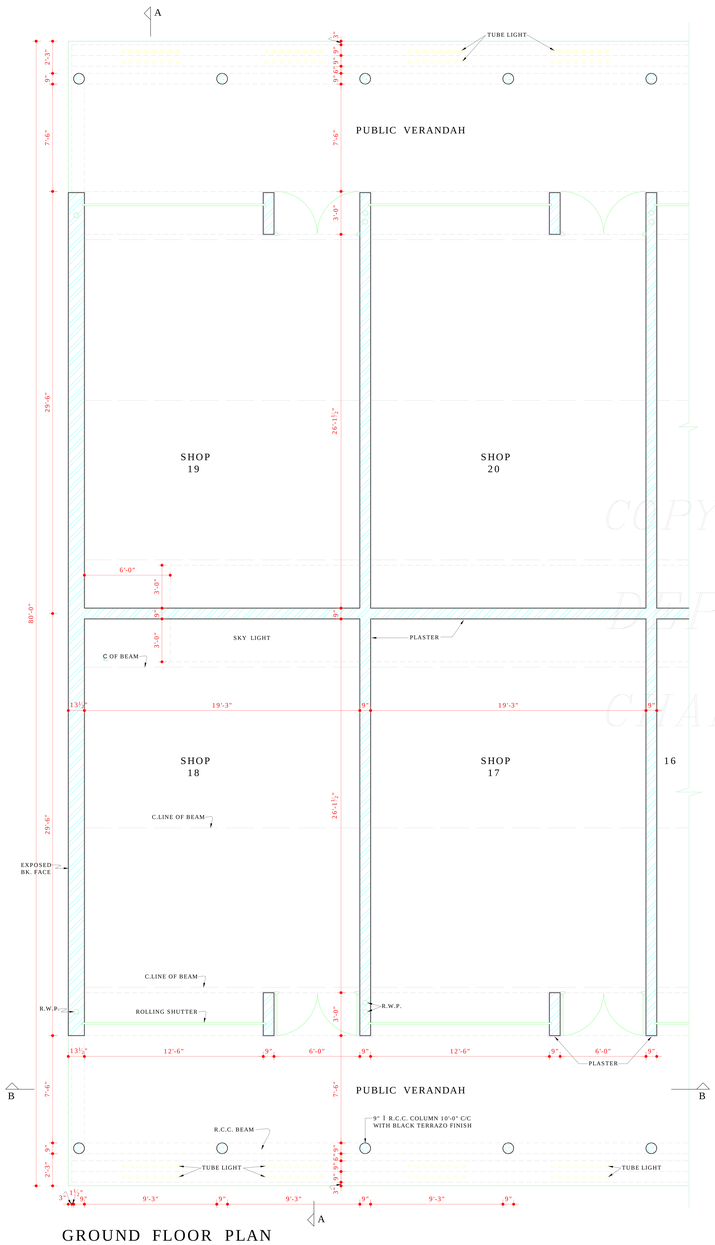

GROUND FLOOR PLAN

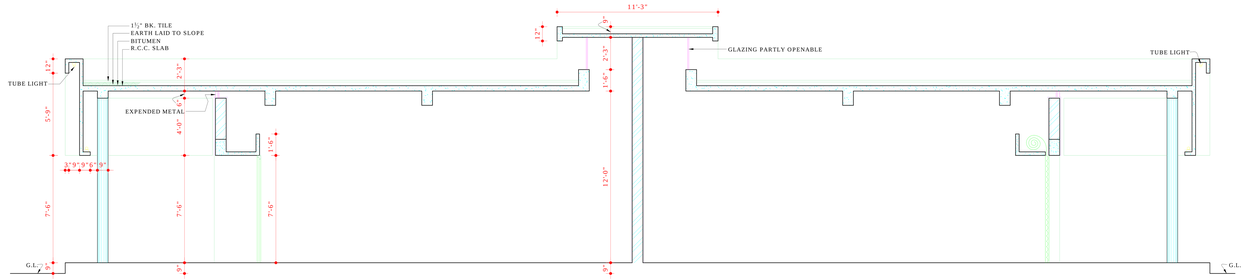

SECTION A A

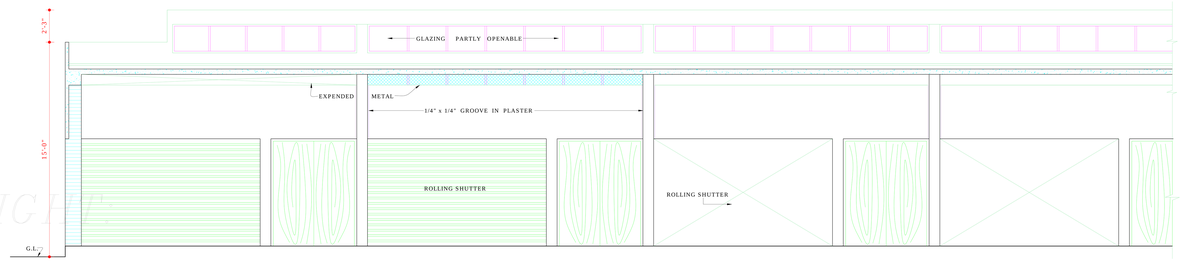

SECTION B B

COPYRIGHT
DEPARTMENT OF URBAN PLANNING
CHANDIGARH ADMINISTRATION

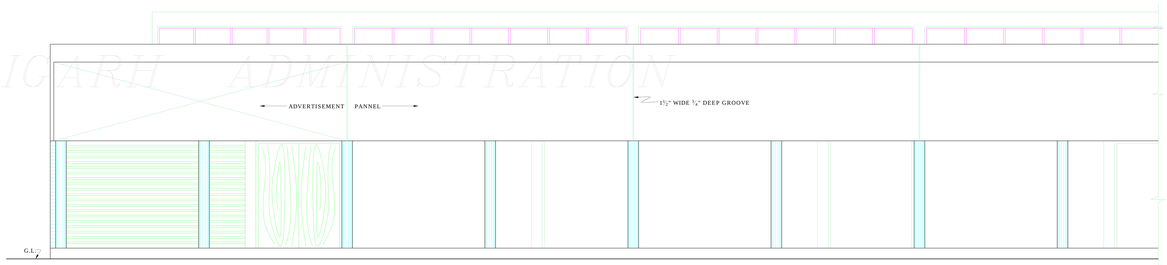

FRONT ELEVATION



END ELEVATION (SHOP No. 18 & 19)

DISCLAIMER

THOUGH EVERY CARE HAS BEEN TAKEN TO PROVIDE THE CORRECT VERSION OF THE ARCHITECTURAL CONTROL ON THIS DIGITIZED (PDF) FORMAT, YET IN CASE OF ANY DISCREPANCY, THE MASTER COPY OF THE ARCHITECTURAL CONTROL APPLICABLE ON EACH SUCH SITE, AS AVAILABLE IN THE COMMERCIAL RECORD OF THE OFFICE OF CHIEF ARCHITECT OR HER/HIS INTERPRETATION WILL OVERRULE THE DIGITIZED FORMAT.

NOTE:-
THIS DRG. IS ACTUALLY TRACED FROM JOB No. 790 DRG. No. 2 ON DATED 24.3.72

ATTESTED BY:-
Sd/- K.L. KUMAR
24-3-72
ASSISTANT ARCHITECT

DEPARTMENT OF ARCHITECTURE U.T.

N

S.No.	NOTES.
1.	THIS DRAWING IS THE PROPERTY OF THE DEPTT. OF ARCHITECTURE CHANDIGARH AND MUST NOT BE ALTERED, COPIED, OR USED IN WHOLE OR IN PART WITHOUT THE PERMISSION OF THE DEPARTMENT IN WRITING.
2.	ONLY 'QUALIFIED ARCHITECTS' ARE ALLOWED TO SUBMIT PLANS, SUPERVISE CONSTRUCTION AND ISSUE COMPLETION CERTIFICATES FOR THESE BUILDINGS.
3.	THIS DRAWING IS TO BE READ TOGETHER WITH THE SITE PLAN (DRG. No. 1 JOB No. 790) APPLICABLE TO PLOT Nos. 11 TO PLOT No. 26.
4.	PLINTH LEVEL SHALL BE OBTAINED BEFORE COMMENCEMENT OF CONSTRUCTION FROM THE OFFICE OF THE CHIEF ARCHITECT AND SECY. DEPTT. OF ARCHITECTURE, CHANDIGARH.
5.	NO ADVERTISEMENT SHALL BE ALLOWED IN SPACES OTHER THAN THE ONES STIPULATED ON THE DRAWING.
6.	NO RAIN WATER SOIL, VENTILATING OR ANY OTHER PIPE SHALL BE SEEN ON THE EXTERNAL FACE OF THE BUILDING.
7.	NO WATER STORAGE TANK OR CHIMNEY ETC. OR ANY MATERIAL STACKED ON THE ROOF SHALL PROJECT BEYOND THE HEIGHT OF THE PARAPET OR PARTY WALL SO AS TO BE VISIBLE TO VIEW FROM THE STREET.
8.	NO DEVIATION IN THE EXTERNAL FACADES OR FACADE THROUGH VERANDAH SHALL BE ALLOWED.
9.	INTERNAL CHANGES MAY BE ALLOWED SUBJECT TO THE PRIOR APPROVAL OF THE CHIEF ADMINISTRATOR.
10.	THE MEAN OF TAKING ELECTRICAL, TELEPHONE OR ANY OTHER CONNECTION FROM THE PUBLIC SUPPLY LINES SHALL BE SHOWN ON THE BUILDING PLANS AND SHALL BE SUBJECT TO THE APPROVAL OF THE CHIEF ADMINISTRATOR.
11.	ELECTRICAL INSTALLATIONS OF LIGHT FITTINGS SHALL BE AS SHOWN IN THE DRAWINGS.
12.	EXPOSED BRICK WORK SHALL MEAN FAIR FACES BRICK WORK WITHOUT ANY PAINT, COLOUR WASH OR POINTING.
13.	PLASTERED FACE WHEREVER SHOWN SHALL BE WHITE WASHED UNLESS OTHERWISE SPECIFIED ON THE DRG.
14.	EXTERNAL DOORS, WINDOWS, SHUTTERS AND JOINERY WORK IN STEEL OR IN WOOD AS SPECIFIED IN THE DRAWING SHALL BE PAINTED IN GREY COLOUR OF I.S.I. SHADE No. 693 ONLY.
15.	THE PUBLIC VERANDAH SHALL BE KEPT FREE OF ANY OBSTRUCTION.

NOTES:-
THIS DRAWING HAS BEEN COMPUTERISED ON 15-03-10 FROM DRG. No. 2 JOB No. 790

S.No.	DESCRIPTION

REVISIONS

Sd/- MANMOHAN SINGH
3-2-72
CHIEF ADMINISTRATOR

Sd/- M.N. SHARMA 2-2-72 CHIEF ARCHITECT	Sd/- A.R. PRABHAWALKAR 2-2-72 SENIOR ARCHITECT
Sd/- O.P. MEHTA 1-2-72 ARCHITECT	Sd/- K.L. KUMAR 1-2-72 ASSTT. ARCHITECT

OFFICE OF THE CHIEF ARCHITECT CHANDIGARH

SCALE:- ¾" = 1'-0"		DATE- 25.1.72
DRAWN:- K.KUMAR TRACED:- MINAKSHI CHECKED	DRG. No. 2	JOB No. 790

KABARI MARKET
INDUSTRIAL AREA

PLAN, ELEVATIONS & SECTIONS