

LEFT SIDE ELEVATION

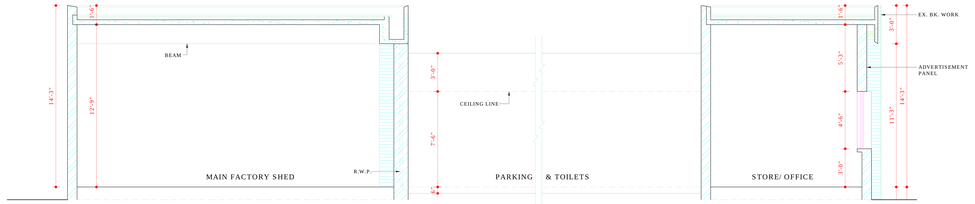

SECTION AT A-A'

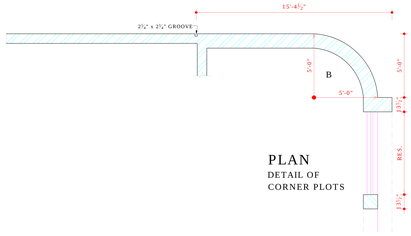

PLAN
DETAIL OF
CORNER PLOTS

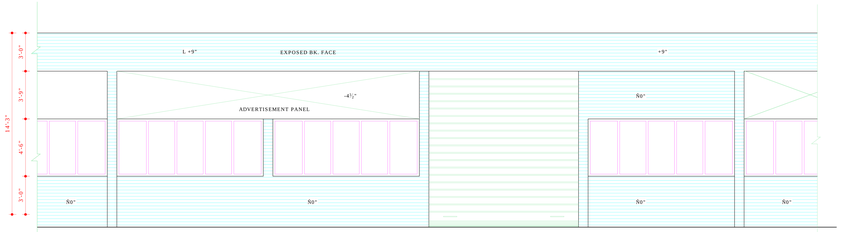

FRONT ELEVATION

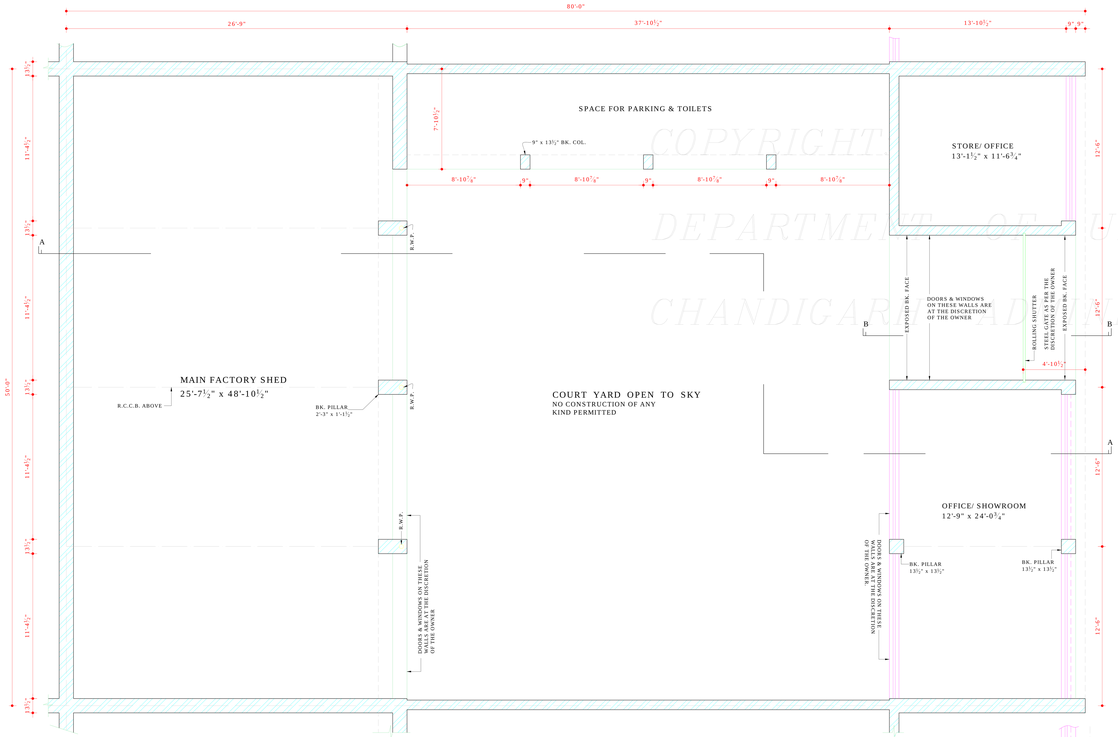

PLAN DETAIL OF CORNER PLOTS

COPYRIGHT
DEPARTMENT OF URBAN PLANNING
CHANDIGARH ADMINISTRATION

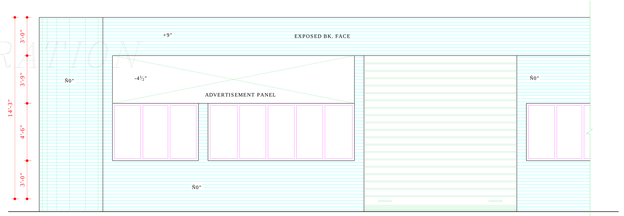

FRONT ELEVATION (CORNER PLOTS A)

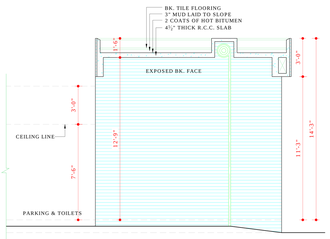

SECTION AT BB

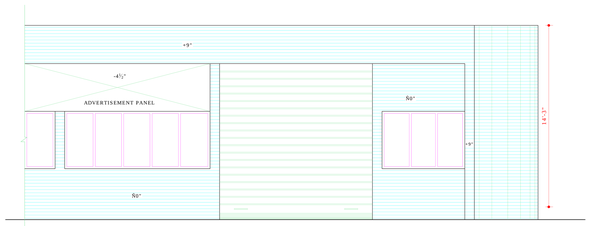

FRONT ELEVATION (CORNER PLOTS B)

DISCLAIMER

THOUGH EVERY CARE HAS BEEN TAKEN TO PROVIDE THE CORRECT VERSION OF THE ARCHITECTURAL CONTROL ON THIS DIGITIZED (PDF) FORMAT, YET IN CASE OF ANY DISCREPANCY, THE MASTER COPY OF THE ARCHITECTURAL CONTROL APPLICABLE ON EACH SUCH SITE, AS AVAILABLE IN THE COMMERCIAL RECORD OF THE OFFICE OF CHIEF ARCHITECT OR HER/HIS INTERPRETATION WILL OVERRULE THE DIGITIZED FORMAT.

Sd/-
K.K. MOOKERJEE
23.12.76
CHIEF ADMINISTRATOR

DEPARTMENT OF ARCHITECTURE U.T

S.No.	NOTES.
	THIS DRAWING IS THE PROPERTY OF THE DEPTT. OF ARCHITECTURE, CHANDIGARH, FORMERLY OF PB. GOVT & MUST NOT BE ALTERED COPIED OR USED IN WHOLE OR IN PART WITHOUT THE PRIOR PERMISSION OF THIS DEPTT. IN WRITING.
1.	PLINTH LEVEL SHALL BE AS SUPPLIED BY THE CHIEF ARCHITECT & SECY. DEPTT OF ARCHITECTURE, CHANDIGARH.
2.	EXPOSED BK. WORK SHALL MEAN FAIR FACED BK. WORK WITHOUT ANY PAINT, COLOUR WASH OR POINTING.
3.	PLASTERED SURFACES WHERE-EVER SHOWN ON THE DRG. SHALL BE WHITE WASHED UNLESS OTHERWISE SPECIFIED.
4.	INTERNAL CHANGES MAY BE ALLOWED SUBJECT TO THE PRIOR APPROVAL OF THE CHIEF ADMINISTRATOR.
5.	NO DEVIATIONS ON THE FRONT FACADES AS WELL AS ON THE END ELEVATIONS OF THE CORNER PLOTS SHALL BE PERMITTED.
6.	THE EXTERNAL DOORS, WINDOWS, SHUTTERS & JOINERY WORK IN STEEL OR IN WOOD SHALL BE PAINTED IN GREY COLOUR OF I.S.I. SHADE No. 693 ONLY.
7.	COURT YARD SHALL REMAIN OPEN TO SKY AS SHOWN ON THE DRAWING & NO ENCROACHMENT OF ANY KIND PERMITTED.
8.	NO ADVERTISEMENTS SHALL BE ALLOWED ON THE PLACES OTHER THAN STIPULATED.
9.	NO RAIN WATER, SOIL VENTILATION OR ANY OTHER PIPE SHALL BE PERMITTED ON THE EXTERNAL FACE OF THE BUILDING.
10.	THE MEANS OF TAKING ELECTRIC, TELEPHONE OR ANY OTHER CONNECTIONS FROM THE PUBLIC SUPPLY LINES MUST BE SHOWN ON THE BUILDING PLANS & SHALL BE SUBJECT TO THE PRIOR APPROVAL OF THE CHIEF ADMINISTRATOR. LIGHTING SYSTEM OF THE ADVERTISEMENT PANEL SHALL BE ACCORDING TO THE DRAWING.
11.	NO WATER STORAGE OR ANY OTHER TANK SHALL PROJECT BEYOND THE HEIGHT OF THE PARAPET OR PARTY WALL.
12.	NO LOFT SHALL BE ALLOWED IN THE FACTORY SHED & OFFICE BLOCK.
13.	THIS STANDARD DRAWING IS APPLICABLE TO ONE KANAL PLOTS, MEASURING 50'-0" x 80'-0".
14.	ONLY QUALIFIED ARCHITECTS SHALL BE ALLOWED TO SUBMIT PLANS, SUPERVISE THE CONSTRUCTION & ISSUE THE COMPLETION FOR THESE BUILDINGS.
15.	THE TREATMENT OF END WALL IN CASE OF CORNER PLOTS & DETAIL OF STEEL ENTERANCE GATE, IF SIDE HUNG SHUTTERS ARE PROVIDED SHALL BE OBTAINED FROM THE OFFICE OF THE CHIEF ARCHITECT & SECY, CHD.
16.	ONLY RE-INFORCED CEMENT CONC. ROOFING IS PERMITTED.

NOTE:
THIS DRAWING HAS BEEN COMPUTERISED ON 24-02-10 FROM DRG. No. 1/R JOB No. 932

APPROVAL RECEIVED OF THE CHIEF ADMINISTRATOR, CHANDIGARH ADMINISTRATION VIDE HIS MEMO No. U.T. 4399-F-2-76/1532, DATED 29.1.77

S.No.	DESCRIPTION

REVISIONS

Sd/- M.N. SHARMA 24.6.76 CHIEF ARCHITECT	Sd/- 16.6.76 SENIOR ARCHITECT
Sd/- S.K. MIDHA 15.6.76 ARCHITECT	Sd/- 11.6.76 ASSTT. ARCHITECT

OFFICE OF THE
CHIEF ARCHITECT,
CHANDIGARH U.T.

SCALE ¼" TO A FOOT	DATE 10.6.76
DRAWN BY JASMINDER VIRDI / CHECKED BY	JOB No. 932 / DRG. No. 1/R

ARCHITECTURAL CONTROL
FOR ONE KANAL PLOTS,
SIZE:- 50'-0" x 80'-0"
INDUSTRIAL AREA, PHASE II

PLAN, ELEVATIONS &
SECTION