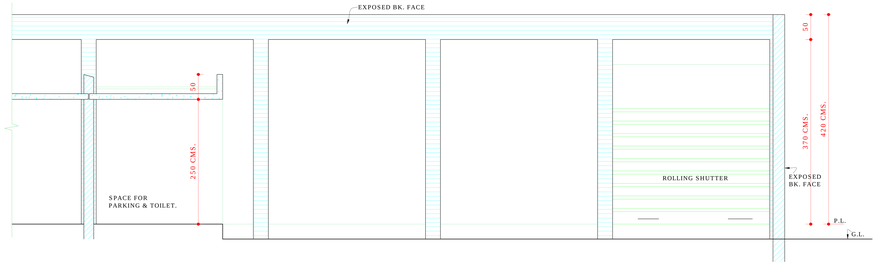

SECTION AT C.C.

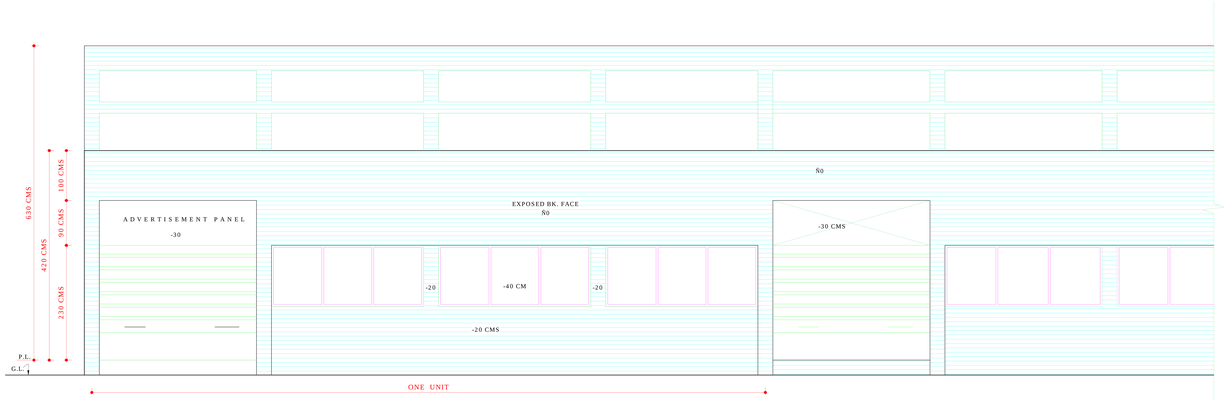

FRONT ELEVATION

COPYRIGHT:
DEPARTMENT OF URBAN PLANNING
CHANDIGARH ADMINISTRATION

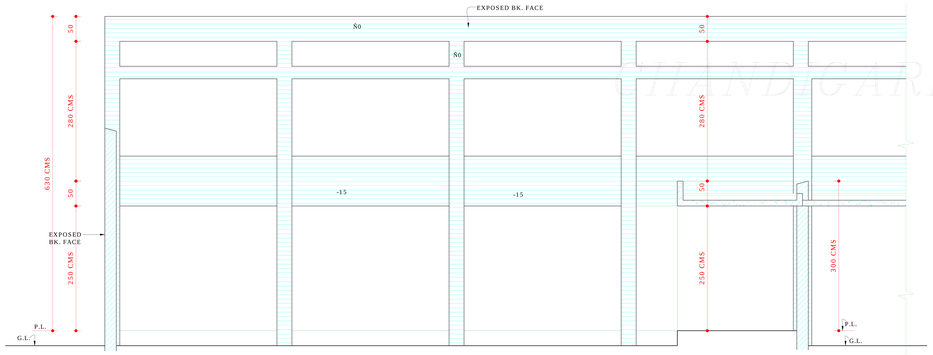

SECTION AT D.D.

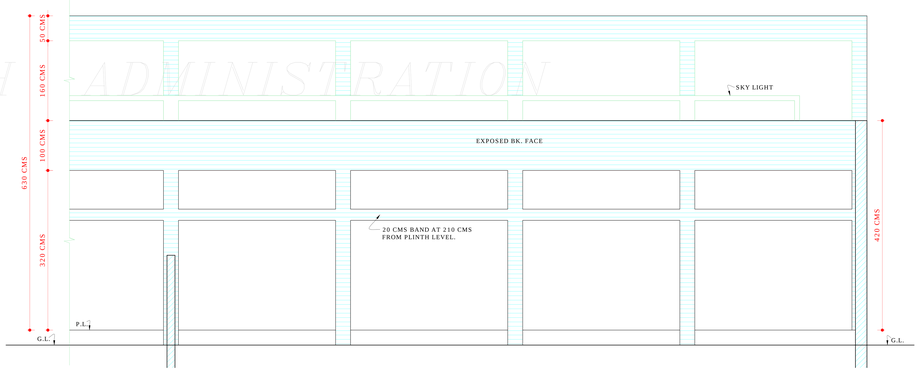

SECTIONAL ELEVATION AT E.E.

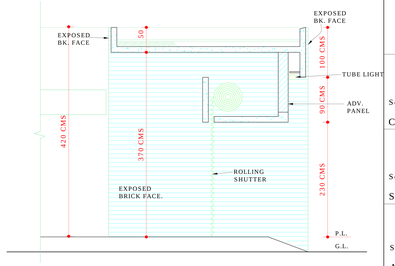

SECTION B.B.

APPROVAL OF CHIEF ADMINISTRATOR RECEIVED
VIDE HIS MEMO No. 6666- UTFI (2) -80/15416
DATED 21/10/80.

REVISED APPROVAL OF CHIEF ADMINISTRATOR
RECEIVED VIDE HIS MEMO No. 1463.
DATED 28-1-1981.

DISCLAIMER

THOUGH EVERY CARE HAS BEEN TAKEN TO PROVIDE THE CORRECT VERSION OF THE ARCHITECTURAL CONTROL ON THIS DIGITIZED (PDF) FORMAT, YET IN CASE OF ANY DISCREPANCY, THE MASTER COPY OF THE ARCHITECTURAL CONTROL APPLICABLE ON EACH SUCH SITE, AS AVAILABLE IN THE COMMERCIAL RECORD OF THE OFFICE OF CHIEF ARCHITECT OR HER/HIS INTERPRETATION WILL OVERRULE THE DIGITIZED FORMAT.

DEPARTMENT OF ARCHITECTURE

S.No.	NOTES
17.	THIS DRAWING IS TO BE READ ALONG WITH DRG. No. 1 JOB No. 2084.
18.	THIS STANDARD DESIGN IS APPLICABLE TO INDUSTRIAL PLOTS MEASURING 13.8M x 23M (45FT. x 75FT.)
19.	ALL REGISTERED ARCHITECTS SHALL BE ALLOWED TO SUBMIT PLANS, SUPERVISE THE CONSTRUCTION AND ISSUE THE COMPLETION FOR THESE BUILDINGS.
20.	THE CONSTRUCTION OF THE FRONT BLOCK COMPRISING OFFICE, ENTERANCE AND MAIN FACTORY SHED IS COMPULSORY IN FIRST PHASE AND REST OF THE CONSTRUCTION CAN BE DONE IN SECOND PHASE, BUT IN CASE OF THE BUILDING PORTION ADJOINING TO THE MAIN FACTORY SHED(SPACES WITH 280 CMS CLEAR HEIGHT) THE CONSTRUCTION WHENEVER TAKEN UP SHALL BE COMPLETED IN ONE OPERATION.
21.	THE SPACE WITH 280 CMS CLEAR HEIGHT ON LEVEL 1 AS WELL AS LEVEL II SHALL BE USED FOR NON INDUSTRIAL AND NON RESIDENTIAL PURPOSES VIZ:- STORES, OFFICES, BOOK BINDING ETC.
22.	NO BASEMENT IS ALLOWED.

NOTE:-
THIS DRAWING HAS BEEN COMPUTERISED ON 23-12-09 FROM DRG. No. 2 JOB No. 2084.

Sd/- SURJIT SINGH 30.09.80 CHIEF ARCHITECT	Sd/- CHIEF ADMINISTRATOR
Sd/- V.P. ARORA 25-9-1980 SENIOR ARCHITECT.	Sd/- SENIOR TOWN PLANNER
Sd/- S.C. THUKRAL ARCHITECT.	Sd/- K.L. BHURI ASSTT. ARCHITECT.

OFFICE OF THE
CHIEF ARCHITECT AND SECY.
CHANDIGARH U.T.

SCALE = 1:50		DATE- 25-9-1980
Sd/- M.L. MADAN DRAWN	JOB No. 2084	DRG. No. 2
CHECKED		

ARCHITECTURAL CONTROL SHEET FOR INDUSTRIAL PLOTS IN INDUSTRIAL AREA PHASE II PLOT SIZE 13.8M x 23M. (45'-0" x 75'-0")

ELEVATIONS AND SECTIONS.